




Industrial Range

Powered by Cummins

Model SC440 Generator set



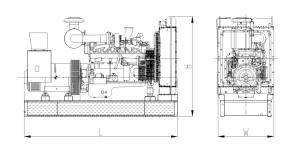


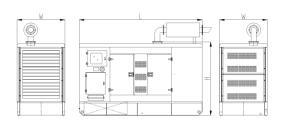
General Performance Data			
Prime Power	400KVA/320KW		
Stand by Power	440KVA/352KW		
Frequency/Speed	60Hz/1800rpm		
Rated Power Factor(cosφ)	0.8		
Standard Voltage	240V/415V		
Phases	3		

Engine	Brand	Cummins
	Model	6ZTAA13-G2
Control module	Deepsea 6120	
Rated Current	556A	
Capacity of Breaker	630A	
Starting Voltage	DC24V	

Fuel consumption			
Rated output	Fuel consumption rate		
100%Standby	209g/KW.h	103.3 L/h	
100%Prime	206g/KW.h	95.6 L/h	
75%Prime	197 g/KW. h	68.6L/h	
50%Prime	195 g/KW.h	45.3L/h	
25%Prime	221g/KW.h	25.7 L/h	

Standards followed		
ISO9001	ISO14001	
ISO8528	ISO12100	
ISO13849	EN12601	
GB12786	GB/T2820	
IEC60034	IEC60204	
CE	RETIE	





Dimensions and Weights		
Туре	Open	Silent
Length(mm)	2960	3700
Width(mm)	1360	1700
Height(mm)	2030	2230
Weight(kg)	3250	4100
Base fuel tank volume (L)	740	740



Engine specification

Basic parameter	
Manufacturer	Cummins
Model	6ZTAA13-G2
No. of cylinder	6
Туре	4 cycle, Vertical In-line
Prime Power	390kw /523HP
Standby Power	415kw /557HP
Induction system	Turbocharged and Air to Air Aftercooled
Governor	Electronic speed
Bore x Stroke	130x163mm
Displacement	13.0L
Compression ratio	17:1
Oil Capacity(Total)	45.42L
Coolant Capacity(Engine only)	23.1L
Cranking Motor Voltage	DC24V
Fuel System	
Type Injection system	Northoil PD pump
Min. Allowable flow of fuel to fuel pump	103.3 L/h
Lubrication system	
Oil Pressure	
Idle speed	82.7kPa
Rated speed	207-276kPa
Max. allowable oil temperature	121℃
Oil Pan capacity - Low/High	N /A
Total system capacity	45.42L

Air induction system	
Maximum allowable intake air restriction	
with clean filter element	3.7kPa
with dirty filter element	6.2kPa
Intake Air alarm temperature	82°C
Exhaust system	
Max. allowable back pressure	13kPa
Standard exhaust pipe diameter	130mm

Cooling system	
Coolant capacity	
Engine only	23.1L
Total system	73.1 L
With heat exchanger	50L
Standard thermostat(modulating) range	82-95 ℃
Minimum cap pressure	103kPa
Max. allowable top tank temerature for stand by/prime power	104/100 ℃

Min. recommended battery capacity (24V) ---10°C(50°F) & above- 0°F CCA 900 --- 0°C(32°F) to 10°C(50°F)- 0°F CCA 900 ---18°C(0°F) to 0°C(32°F)- 0°F CCA 900 Max. allowable resistance of Starting circuit 0.002ohm Starter(heave,Anode) DC24V Battery recharge system, negative ground 70ampere

Electric system

Alternator specification			
Phases	3	Coating	Vacuum impregnation
Poles	4	Insulation class	Н
Power factor(cosφ)	0.8	Protection	IP23
Winding connection	Star	Excitation system	Self-excited
Winding pitch	2/3	Bearing	Single Bearing
Voltage regulator type	AVR	Coupling	Flexible disc

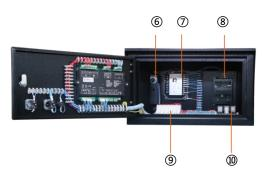


Control system Introduction

Deepsea 6120 Auto start & auto mains failure control panel

Deepsea 6120 is an auto mains failure controller for single generator, it can monitor and protect the generator working all the time. it has a LCD display which clearly shows the status of the engine. this controller include seven inputs and six outputs. This controller can also be programmed using the front panel or by using DSE configuration Suite PC software

- ①Emergency stop button
- ②Power switch
- ③Power indicator
- **⑤LCD** display



- **6** Voltage and frequency trimmer

⑦Governor

®Charger

Key Features:

- Auto start/stop, load transfer and alarming of generator
- Remote start on or off load
- With hierarchical loading function
- Multiple start/stop cycles can be preset
- 3 phase generator and mains voltage monitoring.
- Generator/load power detection(kW, kVA, kVAr PF)
- Overload protection (kW)
- Load current monitoring and protection
- Engine speed protection
- Engine pre-heat
- Engine start idle & stop idle
- Battery voltage monitoring
- Start under the low battery
- 4 active outputs
- 4 digital inputs and 3 analogue inputs.
- 6 Custom digital input
- 6 outputs(4 configurable on magnetic pick-up,
 6 configurable on Canbus version)
- DSE2130,DSE2157,DSE2548 expansion module can be connected
- Support 0-10V or 4-20mA oil pressure sensor

Main features:

- Multi language display
- Mains failure self starting
- The running time of the engine can be recorded to facilitate the maintenance and repair of the unit
- User-friendly set-up and button layout
- LCD display can display multiple parameters at the same time
- Support EFI engine
- IP65 rating (with optional gasket)
- PC and front panel configuration
- 100 event records
- Data recording and trend analysis

Protection:

- Two sets of protection parameters can be preset
- Normal alarm, electrical trip and shutdown alarm can be set to effectively monitor the engine speed,oil pressure, water temperature and oil level, as well as the frequency, voltage, current and power of the alternator, for complete engine/alternator protection
- Low Oil Pressure
- High water Temperature
- High voltage and low voltage
- Overspeed
- Emergency stop
- Fail to start



AOSIF Soundproof Canopy Introduction:

Standard Type:

- The arc angle structure makes the appearance beautiful and not easy to bump
- High quality coating powder, chemical surface treatment & 100-120um coating thickness greatly improving the anticorrosion and anti rust level
- Stainless steel hinge & door lock are beautiful and anti-rust
- 2.0mm cold rolled plate used makes the body more solid
- The bottom forklift and loading port design enables easy loading and unloading
- The drainage outlets are all connected to the outside for easy operation

- The sufficient air in & out design ensure long-term and stable operation of the unit
- Isolation net is designed for air inlet, exhaust outlet and muffler outlet to prevent objects from entering the unit
- High density foam used inside effectively reduces noise
- Ceiling Lighting is equipped for easy operation
- The built-in base fuel tank with fuel filler set on the shell facilitates refueling
- Models above medium power range are designed with top hoisting mechanism to facilitate transportation of the unit.

Imitated container type:

- The shell is made of 3.0mm hot rolled steel plate so as to withstand the lifting capacity of 15-ton without deformation
- The switch cabinet and control panel are respectively set on both sides of the shell for easy maintenance & operation
- The shell looks similar to standard container, and can be loaded into 40HQ container for transportation, which is convenient for shipping
- The lifting eye holes are designed on the top same as the standard container for easy handling
- High density foam used inside effectively reduces noise
- The built-in base fuel tank with fuel filler set on the shell facilitates refueling
- Double emergency stop button set on different surfaces enables quick response to operation requirements

- The shell base is independent from the unit with 3mm thick checkered steel plate floor, which is beautiful & antiskid, and is convenient for overhaul & maintenance of the unit
- The door handle, lock and hinge are all made of stainless steel to avoid rusting
- The air out louver made of the mesh plate with podwer coating and pasted with high-density glass fiber is beautiful and not easy to rust, and can further reduce the noise
- Isolation net is designed for air inlet, exhaust outlet and muffler outlet to prevent objects from entering the unit
- The sufficient air in & out design ensure long-term and stable operation of the unit
- The drainage outlets are all connected to the outside for easy operation
- Ceiling Lighting is equipped for easy operation

Classics Economic series:

- •Right angle around the canopy
- Carbon spray hinges and lock with rust proof
- •The drainage & lubricating oil outlets are all connected to the outside for easy to maintain
- •The air inlet and outlet are designed with grid structure of to prevent big objects from entering the canopy
- •The lifting lug on the top for medium range genset makes easily and convenient transportation

- •High-quality powder coated, chemical surface treatment & 80-120um coating thickness is highly endurable against erosion and scratch
- •The bottom forklift is built-in base frame for small range genset, with over stow capacity
- The fuel inlet on the canopy is for easy to fuel filling
- High-density sponge to effectively reduce noise














Classics Economic Canopy Sample Picture



Standard supply scope:





- Engine
- ② AC Alternator
- 3 Cooling Radiator
- 4 Auto Start Control Panel
- ⑤ Main Ciruit Breaker
- 6 Built in Shock Pad
- High Strength Frame
- Exhaust silencer
- Bellow
- Starting battery

Optional supply scope:

Genset	Engine	Alternator	Control system
 Tool box Base fuel tank External daily fuel tank Trailer 	Fuel heaterFuel and water separator	 Temp. detector for winding and bearing PMG Antirust, mildew and salt fog treatment Anti condensation heater 	 ATS Synchronization System Adjustable earth relay
Breaker	Fuel system	Lub-oil system	Cooling system
ABBSchneider	Low fuel level alarmAuto Fuel PumpT Vlave	Lub oil heaterTempsensorOil drain Pump	• Elec.coolant Heater





Spartan UK | Spartan China | Spartan UAE info@spartanenergy.co.uk | www.spartanenergy.co.uk

- follow us @facebook.com/spartanenergy
- Follow us @linkedin.com/spartanenergy
- Follow us @spartanenergy

All information in the document is substantially correct at the time of printing but maybe subsequently altered bythe company.



