

Industrial Range Powered by Cummins Model SC100 Generator set





General Performance Data

Prime Power	94KVA/75KW	Engine	Brand	Cummins
Stand by Power	100KVA/80KW		Model	6BT5.9-G1
Frequency/Speed	50Hz/1500rpm	Control module	Deepse	ea 6120
Rated Power Factor(cos ϕ)	0.8	Rated Current	13	5A
Standard Voltage	230V/400V	Capacity of Breaker	160A	
Phases	3	Starting Voltage	DC2	24V

Fuel consumption

Rated output	Fuel consumption rate	
100%Standby	210 g/KW.h	23.4 L/h
100%Prime	208g/KW.h	21.7 L/h
75%Prime	209 g/KW.h	16.3 L/h
50%Prime	221 g/KW.h	11.5 L/h
25%Prime	253 g/KW.h	6.6L/h

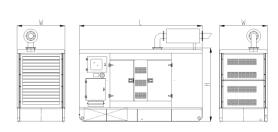
Standards followed		
ISO9001	ISO14001	
ISO8528	ISO12100	
ISO13849	EN12601	
GB12786	GB/T2820	
IEC60034	IEC60204	
CE	RETIE	

Dimensions and Weights

Туре	Open	Silent
Length(mm)	2070	2900
Width(mm)	800	1100
Height(mm)	1450	1800
Weight(kg)	1150	1700
Base fuel tank volume (L)	170	170



 T	



Engine specification

Basic parameter	
Manufacturer	Cummins
Model	6BT5.9-G1
No. of cylinder	6
Туре	4 cycle, Vertical In-line
Prime Power	86kw /115HP
Standby Power	92kw /123HP
Induction system	Turbocharged
Governor	Mechanical
Bore x Stroke	102x120mm
Displacement	5.9L
Compression ratio	17.3:1
Oil Capacity(Total)	16.4L
Coolant Capacity(Engine only)	7.9L
Cranking Motor Voltage	DC24V
Fuel System	
Type Injection system	BYC Type A inline pump
Min. Allowable flow of fuel to fuel pump	23.4 L/h
Lubrication system	
Oil Pressure	
Idle speed	207kPa
Rated speed	345kPa
Max. allowable oil temperature	121°C
Offset sump oil capacity: low/hig	jh 14.2 /12.3L
Total system capacity	16.4L

Voltage regulator type

Alternator specification 3 Phases Coating 4 Poles Insulation class 0.8 Power factor(cosφ) Protection Winding connection Excitation system Star Winding pitch 2/3 Bearing

AVR

Air induction system

Maximum allowable intake air restriction	
with clean filter element	3.7kPa
with dirty filter element	6.2kPa
Intake Air alarm temperature	82°C
Exhaust system	
Max. allowable back pressure	10kPa
Standard exhaust pipe diameter	75mm

Cooling system	
Coolant capacity	
Engine only	7.9L
Total system	22.4 L
With heat exchanger	14.5L
Standard thermostat(modulating) range	82-95 ℃
Minimum cap pressure	69kPa
Max. allowable top tank temerature for stand by/prime power	104/100 ℃

Electric system

Coupling

Min. recommended battery capacity (24V)	
10°C(50°F) & above- 0°F CCA	400
0°C(32°F) to 10°C(50°F)- 0°F CCA	400
18°C(0°F) to 0°C(32°F)- 0°F CCA	400
Max. allowable resistance of Starting circuit	0.002ohm
Starter(heave,Anode)	DC24V
Battery recharge system, negative ground	40ampere

Vacuum impregnation

Н

IP23

Self-excited


Single Bearing

Flexible disc

Control system Introduction

Deepsea 6120 Auto start & auto mains failure control panel

Deepsea 6120 is an auto mains failure controller for single generator, it can monitor and protect the generator working all the time. it has a LCD display which clearly shows the status of the engine. this controller include seven inputs and six outputs. This controller can also be programmed using the front panel or by using DSE configuration Suite PC software



Main features:

- Multi language display
- Mains failure self starting
- The running time of the engine can be recorded to facilitate the maintenance and repair of the unit
- User-friendly set-up and button layout
- LCD display can display multiple parameters at the same time
- Support EFI engine
- IP65 rating (with optional gasket)
- PC and front panel configuration
- 100 event records
- Data recording and trend analysis

Key Features:

- Auto start/stop, load transfer and alarming of generator
- Remote start on or off load
- With hierarchical loading function
- Multiple start/stop cycles can be preset
- 3 phase generator and mains voltage monitoring.
- Generator/load power detection(kW, kVA, kVAr PF)
- Overload protection (kW)
- Load current monitoring and protection
- Engine speed protection
- Engine pre-heat
- Engine start idle & stop idle
- Battery voltage monitoring
- Start under the low battery
- 4 active outputs
- 4 digital inputs and 3 analogue inputs.
- 6 Custom digital input
- 6 outputs(4 configurable on magnetic pick-up, 6 configurable on Canbus version)
- DSE2130,DSE2157,DSE2548 expansion module can be connected
- Support 0-10V or 4-20mA oil pressure sensor

Protection:

- Two sets of protection parameters can be preset
- Normal alarm, electrical trip and shutdown alarm can be set to effectively monitor the engine speed,oil pressure, water temperature and oil level, as well as the frequency, voltage, current and power of the alternator, for complete engine/alternator protection
- Low Oil Pressure
- High water Temperature
- High voltage and low voltage
- Overspeed
- Emergency stop
- Fail to start



Soundproof Canopy Introduction:

Standard Type :

- The arc angle structure makes the appearance beautiful and not easy to bump
- High quality coating powder, chemical surface treatment & 100-120um coating thickness greatly improving the anticorrosion and anti rust level
- Stainless steel hinge & door lock are beautiful and anti-rust
- 2.0mm cold rolled plate used makes the body more solid
- The bottom forklift and loading port design enables easy loading and unloading
- The drainage outlets are all connected to the outside for easy operation
 - Imitated container type :
- The shell is made of 3.0mm hot rolled steel plate so as to withstand the lifting capacity of 15-ton without deformation
- The switch cabinet and control panel are respectively set on both sides of the shell for easy maintenance & operation
- The shell looks similar to standard container, and can be loaded into 40HQ container for transportation, which is convenient for shipping
- The lifting eye holes are designed on the top same as the standard container for easy handling
- High density foam used inside effectively reduces noise
- The built-in base fuel tank with fuel filler set on the shell facilitates refueling
- Double emergency stop button set on different surfaces enables quick response to operation requirements

- The sufficient air in & out design ensure long-term and stable operation of the unit
- Isolation net is designed for air inlet, exhaust outlet and muffler outlet to prevent objects from entering the unit
- High density foam used inside effectively reduces noise
- Ceiling Lighting is equipped for easy operation
- The built-in base fuel tank with fuel filler set on the shell facilitates refueling
- Models above medium power range are designed with top hoisting mechanism to facilitate transportation of the unit.
- The shell base is independent from the unit with 3mm thick checkered steel plate floor, which is beautiful & antiskid, and is convenient for overhaul & maintenance of the unit
- The door handle, lock and hinge are all made of stainless steel to avoid rusting
- The air out louver made of the mesh plate with podwer coating and pasted with high-density glass fiber is beautiful and not easy to rust, and can further reduce the noise
- Isolation net is designed for air inlet, exhaust outlet and muffler outlet to prevent objects from entering the unit
- The sufficient air in & out design ensure long-term and stable operation of the unit
- The drainage outlets are all connected to the outside for easy operation
- Ceiling Lighting is equipped for easy operation

Classics Economic series :

- Right angle around the canopy
- •Carbon spray hinges and lock with rust proof
- •The drainage & lubricating oil outlets are all connected to the outside for easy to maintain
- •The air inlet and outlet are designed with grid structure of to prevent big objects from entering the canopy
- •The lifting lug on the top for medium range genset makes easily and convenient transportation

- •High-quality powder coated, chemical surface treatment & 80-120um coating thickness is highly endurable against erosion and scratch
- •The bottom forklift is built-in base frame for small range genset, with over stow capacity
- The fuel inlet on the canopy is for easy to fuel filling
- High-density sponge to effectively reduce noise






Classics Economic Canopy Sample Picture



Standard supply scope:



- ① Engine
- ② AC Alternator
- ③ Cooling Radiator
- ④ Auto Start Control Panel
- (5) Main Ciruit Breaker
- 6 Built in Shock Pad
- ⑦ High Strength Frame
- (8) Exhaust silencer
- Bellow
 Bel
- ① Starting battery

Optional supply scope:

Genset	Engine	Alternator	Control system
 Tool box Base fuel tank External daily fuel tank Trailer 	 Fuel heater Fuel and water separator 	 Temp. detector for winding and bearing PMG Antirust, mildew and salt fog treatment Anti condensation heater 	 ATS Synchronization System Adjustable earth relay
Breaker	Fuel system	Lub-oil system	Cooling system
• ABB • Schneider		• Elec.coolant Heater	
	• T Vlave	Oil drain Pump	



Spartan UK | Spartan China | Spartan UAE Info@spartaneqp.com | www.spartaneqp.com

- follow us @facebook.com/spartaneqp
- Follow us @linkedin.com/spartaneqp
- O Follow us @spartaneqp

All information in the document is substantially correct at the time of printing but maybe subsequently altered by the company.

