



# **Industrial Range**

# Baudouin Series Model SB713 Generator set



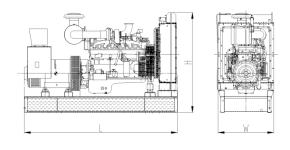


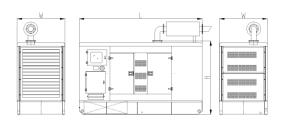
General Performance Data		
Prime Power	650KVA/520KW	
Stand by Power	713KVA/570KW	
Frequency/Speed	50Hz/1500rpm	
Rated Power Factor(cosφ)	0.8	
Standard Voltage	230V/400V	
Phases	3	

Engine	Brand	Baudouin
	Model	6M33G715/5
Control module	Deepse	ea 6120
Rated Current	93	8A
Capacity of Breaker	1250A	
Starting Voltage	DC24V	

Fuel consumption		
Rated output	Fuel consum	ption rate
100%Standby	203.4g/KW.h	153.3L/h
100%Prime	199.1g/KW.h	136.3L/h
75%Prime	194.7g/KW.h	100L/h
50%Prime	196g/KW.h	67.1L/h
25%Prime	221.3g/KW.h	37.9L/h

Standards followed	
ISO9001	ISO14001
ISO8528	ISO12100
ISO13849	EN12601
GB12786	GB/T2820
IEC60034	IEC60204
CE	RETIE





Dimensions and Weights		
Туре	Open	Silent
Length(mm)	3600	4200
Width(mm)	1450	1900
Height(mm)	2400	2480
Weight(kg)	4720	5650
Base fuel tank volume (L)	1100	1100



# **Engine specification**

Basic parameter	
Manufacturer	Baudouin
Model	6M33G715/5
No. of cylinder	6
Туре	In line
Prime Power	575Kw /771HP
Standby Power	633kw /849HP
Induction system	Turbocharged and Aftercooled
Governor	Electronic
Bore x Stroke	150x185mm
Displacement	19.6L
Compression ratio	15:1
Oil Capacity(Total)	64L
Coolant Capacity(Engine only)	44L
Cranking Motor Voltage	DC24V
Fuel System	
Type Injection system	Mechanical Pump
Fuel supply flow	326 L/h

Air induction system	
Maximum allowable intake air restriction	
with clean filter element	≤30mBar
with dirty filter element	≤65mBar
Air intake temperature rise	≤5°C
Exhaust system	
Max. allowable back pressure	75mBar
Standard exhaust pipe diameter	200mm

Cooling system	
Coolant capacity	
Engine only	44L
Total system	159 L
With heat exchanger	115L
Standard thermostat(modulating) range	80-92 ℃
System designed for ambient temperature up to	50°C
Coolant alarm (shutdown) temperature	103℃

Lubrication system	
Oil Pressure	
Idle speed	≥2 Bar
Rated speed	4-6.5 Bar
Max. allowable oil temperature	105℃
Offset sump oil capacity: low/high	36 /61L
Total system capacity	64L

Electric system	
Min. recommended battery capacity (24V)	
Starter power	8.5KW
Battery charger current	55A
Battery charger absorbed power	1.6KW
Max. allowable resistance of Starting circuit	0.008ohm
Electrical system voltage (negative to ground)	DC24V
Min. cold start temperature without auxiliary starting device	-10°C

Alternator specification	
Phases	3
Poles	4
Power factor(cosφ)	0.8
Winding connection	Star
Winding pitch	2/3
Voltage regulator type	AVR

Coating	Vacuum impregnation
Insulation class	Н
Protection	IP23
Excitation system	Self-excited
Bearing	Single Bearing
Coupling	Flexible disc



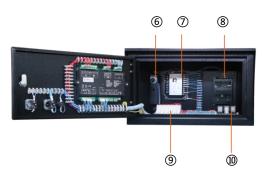
#### **Control system Introduction**

# Deepsea 6120 Auto start & auto mains failure control panel

Deepsea 6120 is an auto mains failure controller for single generator, it can monitor and protect the generator working all the time. it has a LCD display which clearly shows the status of the engine. this controller include seven inputs and six outputs. This controller can also be programmed using the front panel or by using DSE configuration Suite PC software

# 4 321

- ①Emergency stop button
- ②Power switch
- ③Power indicator
- **⑤LCD** display



- **6** Voltage and frequency trimmer

(7)Governor

#### **Key Features:**

- Auto start/stop, load transfer and alarming of generator
- Remote start on or off load
- With hierarchical loading function
- Multiple start/stop cycles can be preset
- 3 phase generator and mains voltage monitoring.
- Generator/load power detection(kW, kVA, kVAr PF)
- Overload protection (kW)
- Load current monitoring and protection
- Engine speed protection
- Engine pre-heat
- Engine start idle & stop idle
- Battery voltage monitoring
- Start under the low battery
- 4 active outputs
- 4 digital inputs and 3 analogue inputs.
- 6 Custom digital input
- 6 outputs(4 configurable on magnetic pick-up,
   6 configurable on Canbus version)
- DSE2130,DSE2157,DSE2548 expansion module can be connected
- Support 0-10V or 4-20mA oil pressure sensor

#### Main features:

- Multi language display
- Mains failure self starting
- The running time of the engine can be recorded to facilitate the maintenance and repair of the unit
- User-friendly set-up and button layout
- LCD display can display multiple parameters at the same time
- Support EFI engine
- IP65 rating (with optional gasket)
- PC and front panel configuration
- 100 event records
- Data recording and trend analysis

#### **Protection:**

- Two sets of protection parameters can be preset
- Normal alarm, electrical trip and shutdown alarm can be set to effectively monitor the engine speed,oil pressure, water temperature and oil level, as well as the frequency, voltage, current and power of the alternator, for complete engine/alternator protection
- Low Oil Pressure
- High water Temperature
- High voltage and low voltage
- Overspeed
- Emergency stop
- Fail to start



# **AOSIF Soundproof Canopy Introduction:**

#### Standard Type:

- The arc angle structure makes the appearance beautiful and not easy to bump
- High quality coating powder, chemical surface treatment & 100-120um coating thickness greatly improving the anticorrosion and anti rust level
- Stainless steel hinge & door lock are beautiful and anti-rust
- 2.0mm cold rolled plate used makes the body more solid
- The bottom forklift and loading port design enables easy loading and unloading
- The drainage outlets are all connected to the outside for easy operation

- The sufficient air in & out design ensure long-term and stable operation of the unit
- Isolation net is designed for air inlet, exhaust outlet and muffler outlet to prevent objects from entering the unit
- High density foam used inside effectively reduces noise
- Ceiling Lighting is equipped for easy operation
- The built-in base fuel tank with fuel filler set on the shell facilitates refueling
- Models above medium power range are designed with top hoisting mechanism to facilitate transportation of the unit.

#### **Imitated container type:**

- The shell is made of 3.0mm hot rolled steel plate so as to withstand the lifting capacity of 15-ton without deformation
- The switch cabinet and control panel are respectively set on both sides of the shell for easy maintenance & operation
- The shell looks similar to standard container, and can be loaded into 40HQ container for transportation, which is convenient for shipping
- The lifting eye holes are designed on the top same as the standard container for easy handling
- High density foam used inside effectively reduces noise
- The built-in base fuel tank with fuel filler set on the shell facilitates refueling
- Double emergency stop button set on different surfaces enables quick response to operation requirements

- The shell base is independent from the unit with 3mm thick checkered steel plate floor, which is beautiful & antiskid, and is convenient for overhaul & maintenance of the unit
- The door handle, lock and hinge are all made of stainless steel to avoid rusting
- The air out louver made of the mesh plate with podwer coating and pasted with high-density glass fiber is beautiful and not easy to rust, and can further reduce the noise
- Isolation net is designed for air inlet, exhaust outlet and muffler outlet to prevent objects from entering the unit
- The sufficient air in & out design ensure long-term and stable operation of the unit
- The drainage outlets are all connected to the outside for easy operation
- Ceiling Lighting is equipped for easy operation

#### **Classics Economic series:**

- •Right angle around the canopy
- •Carbon spray hinges and lock with rust proof
- •The drainage & lubricating oil outlets are all connected to the outside for easy to maintain
- •The air inlet and outlet are designed with grid structure of to prevent big objects from entering the canopy
- •The lifting lug on the top for medium range genset makes easily and convenient transportation

- •High-quality powder coated, chemical surface treatment & 80-120um coating thickness is highly endurable against erosion and scratch
- •The bottom forklift is built-in base frame for small range genset, with over stow capacity
- The fuel inlet on the canopy is for easy to fuel filling
- High-density sponge to effectively reduce noise













## **Classics Economic Canopy Sample Picture**



## **Standard supply scope:**





- ① Engine
- ② AC Alternator
- 3 Cooling Radiator
- 4 Auto Start Control Panel
- ⑤ Main Ciruit Breaker
- 6 Built in Shock Pad
- High Strength Frame
- 8 Exhaust silencer
- Bellow
- Starting battery

# **Optional supply scope:**

Genset	Engine	Alternator	Control system
<ul> <li>Tool box</li> <li>Base fuel tank</li> <li>External daily fuel tank</li> <li>Trailer</li> </ul>	<ul><li>Fuel heater</li><li>Fuel and water separator</li></ul>	<ul> <li>Temp. detector for winding and bearing</li> <li>PMG</li> <li>Antirust, mildew and salt fog treatment</li> <li>Anti condensation heater</li> </ul>	<ul><li>ATS</li><li>Synchronization System</li><li>Adjustable earth relay</li></ul>
Breaker	Fuel system	Lub-oil system	Cooling system
<ul><li>ABB</li><li>Schneider</li></ul>	<ul><li>Low fuel level alarm</li><li>Auto Fuel Pump</li><li>T Vlave</li></ul>	<ul><li>Lub oil heater</li><li>Tempsensor</li><li>Oil drain Pump</li></ul>	• Elec.coolant Heater
			A STATE OF THE STA



Spartan UK | Spartan China | Spartan UAE Info@spartaneqp.com | www.spartaneqp.com

Follow us @facebook.com/spartaneqp
Follow us @linkedin.com/spartaneqp

Follow us @spartaneqp

All information in the document is substantially correct at the time of printing but maybe subsequently altered bythe company.



